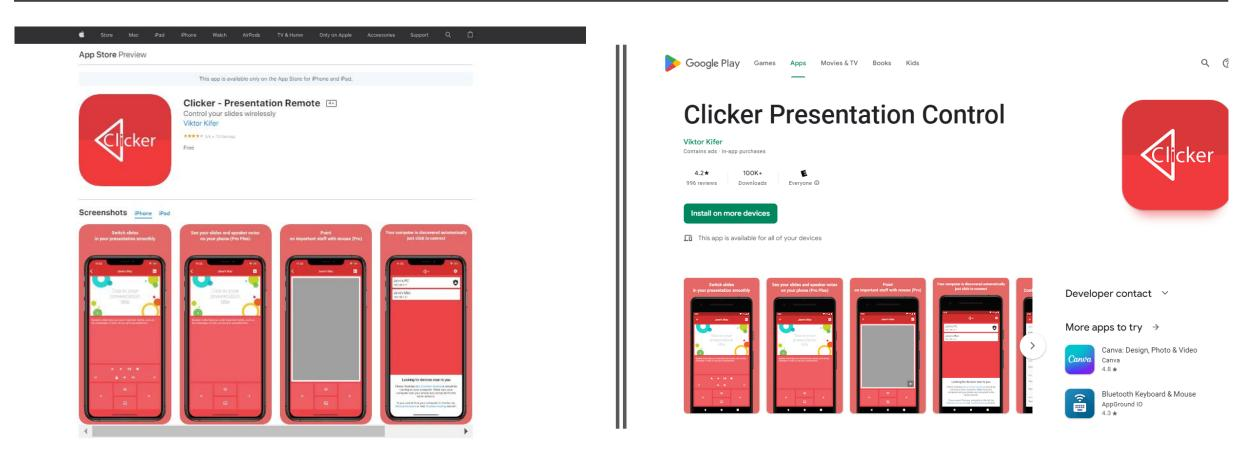
Clicker – Presentation Remote App

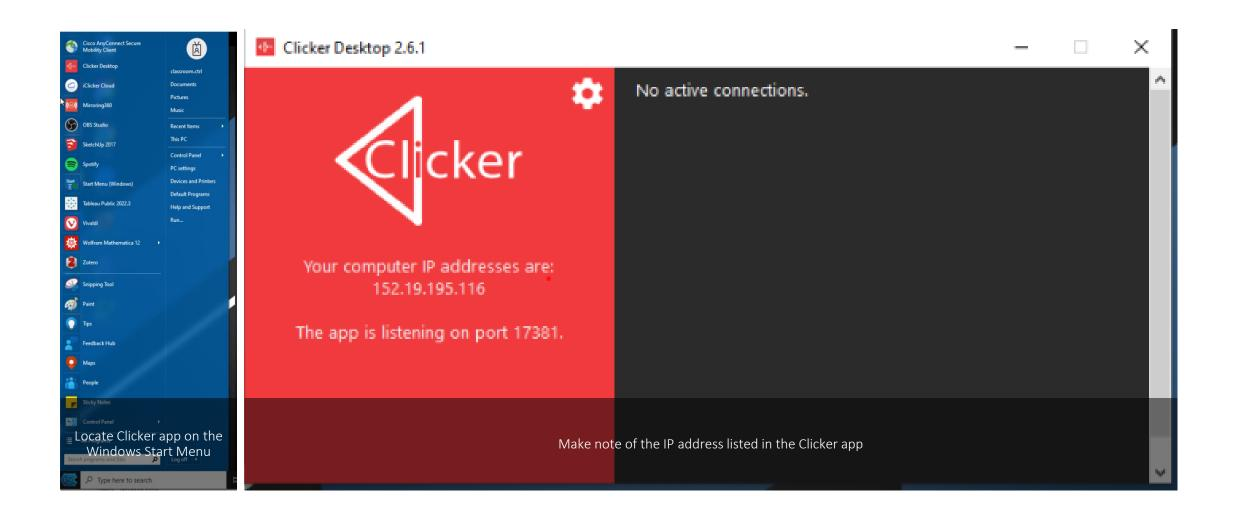
Control your slides wirelessly with your Mobile Device



Download Clicker – Presentation Remote

Search for Clicker – Presentation Remote on Apple App Store or Google Play store





Open the Clicker App on the Classroom Computer

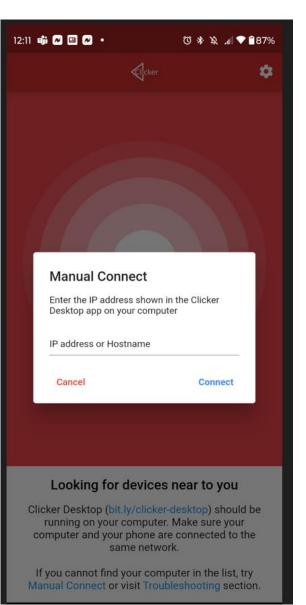
Launch Clicker app on mobile device

- Connect to eduroam wifi
- Open Clicker App
- Locate Manual Connect option
- Enter IP address of the Classroom Computer



Clicker Desktop (bit.ly/clicker-desktop) should be running on your computer. Make sure your computer and your phone are connected to the same network.

If you cannot find your computer in the list, try Manual Connect or visit Troubleshooting section.



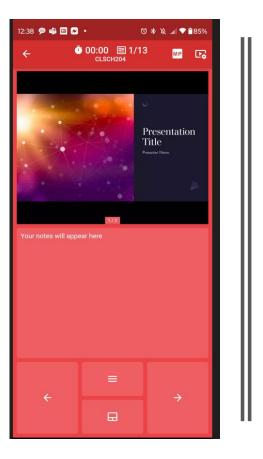
Clicker Basic vs. Clicker Pro

	Clicker (Free version)	Clicker Pro
Allow computer connection over WIFI	X	X
Start/Stop slideshow	X	X
Swith back and forth between slides, jump to first and last slide	X	X
Use the computer's mouse (Remote Trackpad)		X
Play, pause, stop and volume control for videos		X
View notes on mobile devices		X
View computer screen on mobile device		X

View the computer on your mobile device



View slide notes on your mobile device



12:46 🗩 靖 💷 📈 🔹 전 🚸 🔌 📶 💎 🔒 859 00:00 CLSCH204 MP 💽 Access computer's mouse on your mobile device

